

Taxonomy and Systematics

Checklist of Aquatic Heteroptera genera (Insecta: Hemiptera) from Brazilian Savanna (Cerrado Biome), with family and genera identification key

Maria Julia Martins-Silva^{™®}

Universidade de Brasília, Brasilia, DF, Brazil.

EntomoBrasilis 15: e986 (2022)

Abstract. Insects of the order Hemiptera (Heteroptera) are considered the largest group of insects with incomplete metamorphosis. Representatives of the Gerromorpha and Nepomorpha infraorders are found in the Brazilian Savanna (Cerrado Biome). This manuscript provides information about the occurrence and distribution of families and genera that occur in the states of the Cerrado Biome, deposited in the UnB Aquatic Invertebrate Collection (CIAq-UnB). The collection started in 1995 and have aquatic specimens of Cerrado Biome. An identification key is also presented for the families and genera that occur in this region.

Keywords: Brazil; Insecta; Neotropics; new record; True Bugs.

Edited by:

Mateus Aparecido Clemente

Article History:

Received: 20.xii.2021 First Answer: 03.iii.2022 Accepted: 18.vi.2022 Published: 15.viii.2022

□ Corresponding author:

Maria Julia Martins-Silva
† mariajulias@gmail.com

Funding agencies:

Without funding declared



doi: 10.12741/ebrasilis.v15.e986

© The Author(s) 2022. Published by Entomologistas do Brasil This article is published by Entomologistas do Proci I and lispasad under Crastina Commons

Brasil and licensed under Creative Commons
Licence 4.0 (CC-BY)



a Article Full Open Access

The suborder Heteroptera is well represented in South America, with some species having a high impact on agriculture and public health (Heckman 2011). However, aquatic species bring benefits, since they act in the control of harmful insects, mainly mosquitoes. Typically, true bugs have modified mouthparts to puncture and suck in internal fluids from their prey. The forewings are called hemielytron (half wing) because its basal parts are modified to cover the hardened wings, while the apical parts are membranous (Heckman 2011).

Heteroptera is subdivided into 7 infraorders, two of which have representatives in the Cerrado Biome: Gerropmorpha and Nepomorpha. The Gerromorpha infraorder is composed of semi-aquatic true bugs composed of about 2,000 species in 11 families (Panizzi & Grazia 2015). Most of them have modifications in the tarsi to facilitate locomotion over2 water and bristle coating on some parts of the body, which repel water and are able to carry a small amount of air, necessary when the insect needs to submerge (Heckman 2011). Most species in the neotropical region belong to the families Gerridae, Hebridae, Hydrometridae, Mesoveliidae and Veliidae (Grazia & Fernandes 2012). In the Cerrado, species of all these families occur.

Most of the infraorder Gerromorpha is composed of semi-aquatic insects, associated with the surface of inland waters. They are represented by 115 genera and about 1900 described species, of which 510 occur in the neotropical region (RIBEIRO *et al.* 2014). Most of them have the ability to walk on the water's surface (BUSH & HU 2006). They act as predators, mainly of other arthropods, and they can present solitary or gregarious tendencies and either may be very active or have slower behaviour (SCHUH & SLATER 1995). The fauna of the Gerromorpha infraorder in Brazil has been the subject of studies since the 1970's (NIESER 1970a, 1970b, 1994; NIESE & MELO 1999; MELO & NIESER 2004; MOREIRA & RIBEIRO 2009). However, large areas of the Brazilian territory lack studies (MOREIRA *et al.* 2011).

The truly aquatic true bugs belong to the Nepomorpha infraorder. They typically feature a small antenna that is hidden under the head and ranges in size from 1 to 130 mm. They are generally predators, although some Corixidae feed on algae and decaying plant material (Panizzi & Grazia 2015). In the Neotropical region, Pereira et al. (2007) published an identification key for species that occur in the Central Amazon region of Brazil. The following families occur in the neotropical region: Belostomatidae, Corixidae, Gelastocoridae and Naucoridae, Nepidae, Notonectidae, Ochteridae, Pleidae and Potamocoridae. In the Cerrado, there are species of practically all these families, excluding Ochteridae and Potamocoridae.

The Cerrado Biome is the second largest biome in South America, occupying about 22% of the Brazilian territory. It is spread over 12 states (Goiás, Tocantins, Mato Grosso, Mato Grosso do Sul, Minas Gerais, Bahia, Maranhão, Piauí, Rondônia, São Paulo, Paraná and the Distrito Federal) (Klein 2002). This region comprises the Central Plateau where the main watersheds of South America (Tocantins-Araguaia, São Francisco and Paraná) are born. The Cerrado is considered one of the global biodiversity hotspots, with loss of habitat. The main objective of this work is to provide information on the records of aquatic Heteroptera

in the Cerrado Biome with a key to identify the families and genera found. These records were deposited in the UnB Aquatic Invertebrate Collection.

The UnB Aquatic Invertebrate Collection (CIAq-UnB) was created in 1995 at the Zoology Department of the University of Brasilia. In this collection are deposited specimens of aquatic insects of the order Odonata, Ephemetoptera, Trichoptera, Plecoptera, Megaloptera, Hemiptera (Heteroptera), Coleoptera and Diptera. The specimens of Heteroptera were collected over several years and are the result of several scientific works.

This publication aims to provide information about the occurrence and distribution of Heteroptera in the water bodies of the Cerrado Biome and present a taxonomic key to identify the families and genera that occur in this region (Appendix 1).

MATERIAL AND METHODS

The studied specimens are deposited in the UnB Aquatic Invertebrate Collection (CIAq- UnB), with samples from the states of Goiás (GO), Mato Grosso (MT), Minas Gerais (MG) and Distrito Federal (DF). The specimens were collected for 20 years in the streams of the Cerrado Biome. The Heteroptera part of the Collection comprises 495 lots, totaling 1,354 specimens.

The samples were made using Benthos net type "D", Surber net and sieves. Individuals were fixed and preserved in 80% alcohol. The references used for identification are Heckman (2011), RIBEIRO *et al.* (2014), PANIZZI & GRACIA (2015) and MOREIRA *et al.* (2018).

RESULTS AND DISCUSSION

Twelve families were identified with 28 genera, with 482 records of Heteroptera in the collection (Table 1).

In the Brazilian Cerrado Gerromorpha, the families Gerridae, Hebridae, Hydrometridae, Mesoveliidae and Veliidae were found.

Gerridae. Insects in this family have the ability to walk on water, with elongated median and hind legs (Panizzi & Grazia 2015) that keep the body well above the water's surface and allow insects to move quickly with a brisk march (HECKMAN 2011). Gerridae have the exclusive characteristic of modifying the chest, which is associated with life on water (RIBEIRO et al. 2014). The stretching of the mesothorax and the orientation of the median and posterior legs horizontally are part of the body changes of individuals in this family (RIBEIRO et al. 2014). They can be identified by their non-distinctly elongated head, eyes located close to the anterior margin of the thorax, the mesocoxae located very close to the metacoxae and farther from the procoxae. The metapleura is long and usually exceeds the apex of the abdomen and the tarsus is biarticulate with pretarsals claws (Moreira et al. 2018). Each pair of legs has its own function: the first acts in the capture of food, the second acts in the lateral movement of the insect and the third, larger than the others, gives the direction of the insect's movement. The ability to live on water is aided by the presence of hydrophobic hair on the legs and body (Panizzi & Grazia 2015). It is the largest and most diverse family among the Gerromorpha, with 60 genera and 750 species described (Moreira et al. 2018).

In Brazil there are records of 56 species, of which 29 occur in the Amazon (RIBEIRO et al. 2014). Six genera were found in the Cerrado: Brachymetra Mayr, 1865 (subfamily Charmatometrinae) (Figure 1D), Limnogonus Stål, 1868 (Figure 2A, B) and Neogerris Matsumura, 1913 (subfamily

Gerrinae) (Figure 1E, F), Rheumatobates Berbroth, 1892 (subfamily Rhagadotarsinae) (Figure 1A, B), Ovatametra Berbroth, 1892 (Figure 1C) and Trepobates Uhler, 1883 (subfamily Trepobatinae) (Figure 1G). The genus Brachymetra was registered in the present study in the states of Federal District (DF), Mato Grosso (MT) and Goiás (GO). According to Moreira & Campos (2012) this genus is registered for the states of Pará (PA), Amazonas (AM), Ceará (CE), Mato Grosso (MT), Bahia (BA), Minas Gerais (MG), São Paulo (SP), Rio de Janeiro (RJ) and Rondônia (RO) (new record for the states of GO and DF). According to Moreira & Campos (2012) Limnogonus occurs in PA, AM, DF, GO, MT, MG, ES, SP, RJ, SC, MS, RS, RO. Neogerris is a genus that occurs in the states of PA, AM, MT, RO, MG, SP, AP (Moreira & Campos 2012). In our work, this genus was registered for the DF (new record for DF). The genus Rheumatobates, according to Moreira & Campos (2012), occurs in the states SP, SC, RS, PA, MT, MG, SP, RJ, AM, and in this work a new record was registered for GO. FLORIANO et al. (2017) records the genus Ovatametra for the states of BA, AM and PA. In the present study, they were found in the DF (new record for the DF). According to Moreira et al. (2011) the genus Trepobates has a restricted distribution to the states of PA and AM. In our work it was registered in the states of DF and GO (new record for DF and GO).

MOREIRA & CAMPOS (2012) register the specie *Halobatopsis* platensis (Berg, 1879) occurring in the DF, according to information from Nielsen (1970a, 1970b), but their occurrence was not recorded in this work.

Hydrometridae. This family shows extreme changes in relation to the pattern found for the Gerromorpha families. These small insects are very thin with their head very elongated (Heckman 2011). The family has about 125 species distributed in 8 genera. They are always thin, from 2.7 to 22mm, the eyes are located far from the anterior margin of the chest and the antennae and legs are very long and thin (Moreira et al. 2018). It is represented in South America by two subfamilies: Heterocleptinae and Hydrometrinae. In the Cerrado there is only one genus, Hydrometra Latreille, 1797, (Figure 3G, H) belonging to the subfamily Hydrometrinae. Moreira & Campos (2012) recorded three species of the same genus without occurrence for GO and DF (Hydrometra argentina Berg, 1879; Hydrometra comata Torre-Bueno, 1926 and Hydrometra fruhstorfe Hungerford & Evans, 1934). In our work this genus was found in Chapada dos Veadeiros (GO), being a new record for the region.

Mesoveliidae. Insects of this family are small (1.2 to 4.2 mm) and have a varied body and wing (Moreira et al. 2018). They occur in calm waters with marginal vegetation. As an exception, the members of this family have claws inserted in the region close to the apex and with dark and rigid bristles scattered on the legs. In winged adults the scutellum and ocelli are present, however in wingless forms they are absent (Heckman 2011). There were 42 species in 12 genera in aquatic environments (Moreira et al. 2018), distributed in two subfamilies (Mesoveliinae and Madeoceliinae). Only one genus, Mesovelia Mulsant and Rey, 1852 (Figure 2C, D), was found in the Cerrado. Moreira & Campos (2012) recorded M. mulsanti for GO. In our work, we registered Mesovelia in GO and DF, with a new record of the genus in the last state.

Veliidae. It is a large family with about 38 genera and 600 species. They have a body with a 1 to 10 mm length, adapted for life on the water surface. Its species are distributed in 6 subfamilies: Ocelloveliinae, Rhagoveliinae, Perittopinae, Veliinae, Microveliinae and Haloveliina. Members of this family commonly have short legs close to the body, with few exceptions. They present extreme changes in the tarsus, which makes the identification of some genera relatively easy

Table 1. Infraorders, families and genera deposited in UnB Aquatic Invertebrate Collection (CIAq-UnB). (*new occurrence)

Infraorder	Family	Genera			
	Gerridae	Brachymetra Mayr, 1865* Limnogonus Stål, 1868 Neogerris Matsumura, 1913* Ovatametra Berbroth, 1892* Rheumatobates Berbroth, 1892* Trepobates Uhler, 1883*			
Gerromorpha	Hydrometridae	Hydrometra Latreille, 1797*			
	Hebridae	Hebrus Curtis,1831*			
	Mesoveliidae	Mesovelia Mulsant and Rey, 1852*			
	Veliidae	Microvelia Westwood, 1834* Rhagovelia Mayr, 1865* Stridulivelia Hungerford, 1929*			
	Belostomatidae	Belostoma Latreille, 1807* Lethocerus Mayr, 1853* Weberiella De Carlor 1966*			
	Corixidae	Heterocorixa White, 1879* Palmacorixa Abbott,1912 Sigara Fabricius, 1775* Tenagobia Bergroth, 1899*			
	Gelastocoridae	Gelastocoris Kirlakdy, 1897*			
Nepomorpha	Naucoridae	Ambrysus Stål 1861* Cryphocricos Signoret, 1850* Limnocoris Stål, 1860* Pelocoris Stål 1876*			
	Nepidae	Curicta Stål 1861* Ranatra Fabricius, 1790*			
	Notonectidae	Buenoa Kerkaldt, 1904* Martarega White, 1879* Notonecta Linaeus, 1758*			
	Pleidae	Neoplea Esaki and China, 1928* Paraplea Esaki and China, 1928*			

(Heckman 2011). In Brazil, 105 species are registered (Ribeiro et al. 2014). In the Cerrado, 3 genera were recorded: Microvelia Westwood, 1834 (Figure 2C, D), Rhagovelia Mayr, 1865 and Stridulivelia Hungerford, 1929. The insects found in DF and GO for the genus Microvelia are a new record of the genus in these regions. Rhagovelia has two species registered for the State of GO, Rhagovelia robusta Gould, 1931 and Rhagovelia whitei (Breddin, 1898) (Moreira & Campos 2012). However, no record of this genera was found for the DF, being a new record. According to Moreira & Campos (2012) the genus Stridulivelia has no record for GO, which was recorded in this work.

The infraorder Nepomorpha comprising about 2000 species, in 11 families, whose sizes vary from 1 mm (Pleidae) to 130 mm (Belostomatidae) (PANIZZI & GRAZIA 2015). They are characteristically non velvety insects, large eyes that practically occupy the sides of the head and, except for Ochteroidea and Corixidae, ocelli are absent (RIBEIRO et al. 2014). They also have anterior legs that are almost always raptorial and median and posterior legs covered by well-developed bristles that assist in swimming.

According to Moreira et al. (2018), Nepomorpha's classification has undergone more changes at the family level than

Gerromorpha. Among the most important taxonomic classifications are the studies by Popov (1971), Mahner (1993) and Hebsgaard et al. (2004). The first two were not based on phylogenetic analysis. On the other hand, Hebsgaard et al. (2004) combined morphological characters with molecular data and supported the monophilia of the 11 families of Nepomorpha. They considered Nepoidea (Belostomatidae + Nepidae) as the basal group and brother of the remaining families: Corixoidea (Corixidae), Aphelocheiroidea (Potamocoridae Aphelocheiridae), Naucoroidea (Naucoridae), Ochteridae (Ochteridae), Gelastocoridae and Gelastocoridae and Pleoidea (Helotrephidae + Pleidae). There are some exceptions in the classification of Corixidae, because some researchers consider the two subfamilies, Micronectinae and Diaprepocorinae, as distinct families (e.g., Nieser 2002; Chen et al. 2005). More recently, these two subfamilies have been frequently reported in the literature as families, and the results of a preliminary analysis based on morphological and molecular characters support the family status of Micronectidae (Tinerella 2008). In some Nepomorpha families there are species whose movements are quite slow. The Belostomatidae family includes individuals who are particularly slow, probably due to its large size, but they are very effective in their camouflage (Heckman 2011).

Belostomatidae. The individuals of this family reach the largest sizes among the Heteroptera. They are associated with lentic environments with vegetation. They are also commonly known as giant water bugs, or electrical bugs, and may vary from 10 to 100 mm body length (Moreira et al. 2018). They have 3 subfamilies: Belostomatinae, Horvathiniinae and Lethocerinae (Lauck & Menke 1961; Stys & Jansson 1988), comprising 160 species and 11 genera (ESTEVEZ & RIBEIRO 2011). Females typically lay their eggs on the male's back. They have a broad, flattened body, anterior legs adapted to catch prey and posterior flattened legs suitable for swimming (Moreira et al. 2018). The family Belostomatidae is easily found in tropical and subtropical regions and rare or absent in places with a colder climate (Heckman 2011). Belostomatidae are well represented in the Old and New World, indicating that, during some period of geological history, it was able to overcome the oceanic barriers that currently separate the continents. Although it does not present physiological adaptations to the colder periods, many species have managed to colonize habitats that undergo periodic desiccation. They have a short and retractable respiratory siphon; the posterior thighs are conical and fused with metapleura. The middle and posterior tarsus consists of two or three segments and, except in some cases, the anterior tarsus as well. The veins in the hemielyter's membranes are reticulated (HECKMAN 2011).

In the Neotropical region, the subfamily Belostomatinae is represented by three genera: Abedus Stal, 1862, Belostoma Latreille, 1807 and Weberiella De Carlor, 1966 (PANIZZI & GRAZIA 2015). The genus *Belostoma* is the most diverse genus, with 77 neotropical species ranging from Mexico to Argentina (LAUCK 1959; Lanzer de Souza 1980, 1992; Estévez & Polhemus 2001, 2007; Estévez & Armúa de Reyes 2003; Ribeiro & Alecrim 2008; RIBEIRO & ESTÉVEZ 2009). Weberiella is exclusively neotropical, with Weberiella rhomboides (Menke, 1965), taking place in the North and midwest of Brazil and French Guiana (Estévez & RIBEIRO 2011). According to Heckman (2011), this genus occurs only in French Guiana and in the Amazon. Horvathiniinae has only one genus and one species, *Horvathinia pelocoroides* Montandon, 1911 (Schnack & Estévez 2005), whose distribution is reported for Brazil. In the present work this species was not found. The Lethocerinae sub-family is represented by the genus Lethocerus Mayr, 1853, with 15 species for the Neotropical region. In this work, the genera *Belostoma* (Figure 3C) (DF and GO), Weberiella (Figure 3A, B) (new record for the states of GO) and Lethocerus (GO and new record for DF) were registered for the Cerrado Biome.

Corixidae. It is a cosmopolitan family inhabiting both fresh, salty and brackish water. They have two pairs of long legs used for swimming and a pair of front legs used to grab food. They present the ventral rostrum very small, in relation to the head, and without segmentation (Heckman 2011). The anterior tarsus is always flattened with rows of hair. According to Moreira et al. (2018) this family, popularly known as water boatman, is the family with the greatest diversity among the Nepomorpha, having about 560 species distributed in 35 genera and six subfamilies (Corixinae, Cymatiainae, Diaprepocorinae, Heterocorixinae, Micronectinae and Stenocorixinae).

In the Cerrado, three genera were found: *Heterocorixa* White, 1879 (Figure 4A, B) in DF (new record) and GO, *Tenagobia* Bergroth, 1899 (Figure 4D, E, F) in DF (new record) GO and MT; and *Sigara* Fabricius, 1775 (Figure 4G) in DF (new record).

Gelastocoridae. They usually inhabit margin regions in water bodies, where their color and shape provide camouflage behavior (Heckman 2011). The front legs are raptorial, helping to catch prey. Most species are active mainly during the day, relying on their camouflage for protection. Their jumping movements and general shape cause them to be confused with small frogs right after the metamorphosis,

which can be an additional aid for survival (Heckman 2011). Gelastocoridae has two subfamilies: Gelastocorinae and Nerthrinae. The first is monotypic. *Gelastocoris* Kirlakdy, 1897 occurs in the Neotropical region, with 23 species (Todd 1955; Estévez & Schnack 1980; Boulard & Jauffret 1984). Nerthrinae is also monotypic, presenting the genus *Nerthra* Say, 1832, cosmopolitan, with about 30 neotropical species (Todd 1955; Schnack & Estévez 1979; Polhemus & Lindskog 1994). The subfamilies are differentiated by the positioning of the openings of the cephalic glands, the different shape of the gular bridge and the number of abdominal spiracles (Estévez & Lopez-Ruf 2006).

According to RIBEIRO *et al.* (2014) there are 21 species recorded in Brazil, seven of with in the Amazon. Heckman (2011) reports the occurrence of the genus *Gelastocoris* for the states of MT, AM, PA, MG, RJ, BA, AC, SC, PR, SP. In the Brazilian Fauna Taxonomic Catalog (http://fauna.jbrj.gov.br/fauna/faunadobrasil/2) are records of the genus *Nerthra* for GO, MG and MS, but without mentioning the reference. Panizzi & Grazia (2015) does not record its presence in the Brazilian savannah. According to the authors, Champion (1901) reported species of this genus from the south and west of the Brazil, but Todd (1955) doubted that there are species of this genus occurring anywhere in South America. In the Cerrado Biome, only specimens of the genus *Gelastocoris* (Figure 4E, F) were found, being a new record for the states of GO and DF.

Naucoridae. Similar to Belostomatidae, although with smaller dimensions (5 to 20 mm) are cosmopolitan, having greater diversity in the region neotropical. They have about 390 species, of which 61 occur in Brazil (Moreira et al 2018). They present a behavior of going to the surface to breathe, renewing the air supply in the respiratory tubes through the formation of air bubbles (HECKMAN 2011). They have short antennas visible from the ventral side. The labrum is small and does not extend beyond the posterior margin of the prosternum (Heckman 2011). The Naucoridae is subdivided into 5 subfamilies: Cheirochelinae, Cryphocricinae, Laccocorinae, Limnocorinae and Naucorinae (Stys & Jansson 1988), with only Cheirochelinae not occurring in the Neotropical region. They are found in a wide variety of habitats, including vegetated lake shores, seaweed mats, brackish water and vertical rock faces and waterfall splash zones (Moreira et al 2018). Four genera were found in the Cerrado: Ambrysus Stål 1861, Cryphocricos Signoret, 1850, Limnocoris Stål, 1860 and Pelocoris Stål 1876. In this work, the genus Ambrysus was registered for DF, GO and MT, being a new record for DF; Cryphocricos was recorded in DF and GO, and new record for the two states; Limnocoris presented records in DF, GO, MT and MG (new record for DF) and Pelocoris recorded in DF and GO, with new record for the two locations.

Nepidae.The Nepidae, popularly known as the water scorpion, is divided into two subfamilies: Nepinae and Ranatrinae. The subfamily Nepinae has two genera, *Curicta* Stål 1861 with about 22 species registered for the Neotropical region (Panizzi & Grazia 2015) and *Telmatotrephes* Stål, 1854, with 4 species occurring in the Neotropical and Eastern regions (Lansbury 1972). The Ranatrinae subfamily has only one genus, *Ranatra* Fabricius, 1790, cosmopolitan with about 63 species in the Neotropical region (Panizzi & Grazia 2015). The Nepidae is formed by elongated insects, large and with a flat or cylindrical body, with long legs and, typically, 1 pair of long, non-retractable breathing tubes, from the posterior region of the body (Moreira *et al.* 2018). They have a brownish color and, despite being predators, they are not good swimmers.

In the Cerrado the occurrence of the genera *Curicta* and *Ranatra* was registered in GO and DF. Both were registered for the state of GO; however, they are a new record for the DF.

Notonectidae. They have an elongated and fusiform body, predators of small arthropods and even small fish. The hind legs are elongated and used to propulsion the body into the water. They have two subfamilies, Notonectinae and Anisopinae, with about 400 species (Ribeiro et al. 2014). These are divided into 11 genera, of which four occur in the neotropical region (Moreira et al. 2018). All species have welldeveloped paired claws on the front and middle legs, and reduced claws on the hind legs (Moreira et al. 2018). The genus Notonecta Linaeus, 1758 is the only cosmopolitan of this family, having about 40 neotropical species (Hungerford 1934; MAZZUCCONI et al. 2009; BARBOSA & RODRIGUES 2013). Martarega White, 1879 (Panizzi & Grazia 2015) currently comprises 22 species and Buenoa Kerkaldt, 1904 has about 56 neotropical species (Truxal 1949, 1953; Roback & Nieser 1974; Barbosa et al. 2010; Padilla-Gil 2010, 2012; Moreira et al. 2011; Barbosa & RODRIGUES 2013).

According to RIBEIRO *et al.* (2014) these true bugs are well adapted to locomotion in water, occupying the same niche as Corixidae in fresh and brackish environments. Also, according to the authors, they have a size between 5 to 15 mm, with very large eyes and a very convex back.

In this work, we registered the genera *Buenoa* in DF (new record) and GO, *Martarega* in DF (new record), GO and MT and *Notonecta* in DF (new record), GO and MG.

Pleidae. They are small insects (1.5 to 3.5 mm) with a semiglobular body. The head and pronotum are not fused (Heckman 2011). The family has 4 genera and about 38 species (Ribeiro et al. 2014), with no subdivisions into subfamilies. The shape of the body is related to the habit of swimming from top to bottom. They inhabit still waters with aquatic vegetation, and feeding on small invertebrates, such as insect larvae and ostracodes (Moreira et al. 2018). According to Moreira et al. (2018) they are known as pigmy swimmers. Panizzi & Grazia (2015) emphasizes that Pleiade is a small family, with its greater diversity in the Neotropics. For this region 3 genera are registered, Neoplea Esaki and China, 1928, Paraplea Esaki and China, 1928 and Heteroplea Cook, 2011, having only one species restricted to Venezuela (Panizzi & Grazia 2015). In Cerrado Biome were recorded Neoplea to GO (new record).

Important information about the distribution of families and genera deposited at CIAQ-UnB was recorded. The Gerromorpha deposited in the collection are distributed in the states of DF and GO, and Hydrometra (Hydrometridae), Limnogonus (Gerridae) and Stridulivelia (Veliidae) are registered only for the state of GO. Neogerris, Ovatametra and Trepobates (Gerridae) for the DF and Rheumatobares (Gerridae), Mesovelia (Mesoveliidae), Microvelia and Rhagovelia (Veliidae), and *Brachymetra* (Gerrida) occurred in both states. In GO the streams are part of the Tocantins Araguaia basin. In the Federal District, the records were made in streams in the Tocantins-Araguaia basin (Neogerris, Limnogonus and Brachymetra), in the Paraná River basin (Ovatametra) and in streams that are part of both (Trepobates, Rheumatobates). Hydrometra (Hydrometridae) and Strirdulivelia (Veliidae) were recorded in rivers of the Tocantins-Araguaia basin, in the Chapada dos Veadeiros region. This region is considered the central area of the Cerrado Biome and the core area of the Brazilian Biodiversity Reserve. In Chapada dos Veadeiros, Mesovelia (Mesoveliidae), Microvelia and Rhagovelia (Veliidae) were also recorded.

In relation to Nepomorpha, an occurrence was also recorded in the states of MT and MG, in addition to DF and GO. *Limnocoris* (Naucoridae) was the only registered genus in the collection recorded in the state of MG, in the streams of the São Francisco, Tocantins-Araguaia and Paraná river basins. For the state of MT, the genera *Tenagobia* (Corixidae),

Ambrysus (Naucoridae and Martarega (Notonectidae), in addition to Limnocoris. Neoplea (Pleidae) and Weberiella (Belostomatidae) were recorded only in the state of GO, in the Chapada dos Veadeiros region, and Sigara (Corixidae) only in the DF (Paraná River basin). all listed genera belonging to the families Naucoridae, Nepidae and Notonectidae. These genera were recorded in streams of the Paraná and São Francisco river basins.

The Federal District (DF) has in its territory the headwaters of the main Brazilian hydrographic basins (Tocantins-Araguaia, São Francisco and Paraná). In the state of Goiás, two very important regions for the conservation of the Biome Biodiversity were sampled: Chapada dos Veadeiros and the Rio Paranã swamp (Goiano swamp). These two areas differ mainly in terms of altitude and the type of body of water encountered. The Chapada dos Veadeiros region is a region with altitudes of up to 1,600 m and the Rio Paranã 400 m in relation to sea level. Thus, there are streams with rapids and waterfalls in the Chapada region and streams and rivers that are bigger and with slower flow in the Paranã swamp

This article aims to fill an important gap in the knowledge of the occurrence of Heteroptera genera in the Cerrado Biome, adding information about the Aquatic Invertebrate Collection of UnB (CIAq-UnB), the only one of its kind in the central west region of Brazil. For the identification of Heteroptera genera, specific articles were available aimed at specific groups or books with information on biology and distribution in the Brazilian territory, or in states or regions (Heckman 2011; Panizzi & Grazia 2015; Ribeiro et al. 2014). It also provides a taxonomic key for families and genera that occur in the region, creating another channel of information about the aquatic biota of the Cerrado Biome (Brazilian Savanna), an international biodiversity hotspot.

ACKNOWLEDGMENTS

I would like to thank the undergraduate and graduate students who, since the creation of the UnB Aquatic Invertebrate Collection, have contributed to the listing and maintenance of the collection.

REFERENCES

Barbosa, JF, JL Nessimian & RL Ferreira-Keppler, 2010. Two new species of *Buenoa* Kirkaldy, 19.04 (Hemiptera: Heteroptera: Notonectidae) from the States of Amazonas and Roraima, Brazil. Zootaxa, 3682: 534-540. DOI: https://doi.org/10.11646/zootaxa.2565.1.3

Barbosa, JF & HDD Rodrigues, 2013. A new species of *Martarega* White, 1879, with new distributional records of Notonectidae (Hemiptera: Heteroptera: Nepomorpha) from Brazil. Zootaxa, 3682:534-540. DOI: https://doi.org/10.11646/zootaxa.3682.4.4

Brazilian Fauna Taxonomic Catalog, 2012. Available in: http://fauna.jbrj.gov.br/fauna/listaBrasil/FichaPublicaTaxonUC/FichaPublicaTaxonUC.do?id=2. [Access:12.ii. 2022]

Bush, JWM & DK Hu, 2006. Walking on the Water: Biolocomotion at the Interface. Annual Review of Fluid Mechanics, 38: 339-369. DOI: https://doi.org/10.1146/annurev.fluid.38.050304.092157

Boulard, M & P Jauffret, 1984. Description d'un *Gelastocoris* nouveau du Brésil et précisions sur les genitalia mâles et femelles de ce genre d'hémiptères (Gelastocoridae). Nouvelle Revue d'Entomologie, 1: 7-18

Champion, GC, 1901. Biologia Centrali-Americana. Insecta. Rhynchota. Hemiptera-Heteroptera. Volume II. - R. H. Porter, London.

Chen, PP; N Nieser & H Zettel, 2005. The aquatic and semiaquatic bugs (Heteroptera: Nepomorpha & Gerromorpha) of Malesya. Fauna Malesiana Handbook, v. 5.

- Estévez, AL & AC Armúa de Reyes, 2003. Una nueva especie de *Belostoma* (Heteroptera: Belostomatidae) de la laguna Iberá (Corrientes, Argentina). Facena, 19: 123-127.
- Estévez, AL & JT Polhemus, 2001. The small species of *Belostoma* (Heteroptera, Belostomatidae). I. Key to species groups and a revision of the denticolle group. Iheringia, Série Zoologia, 91:151-158. DOI: https://doi.org/10.1590/s0073-47212001000200021
- Estévez, AL & JT Polhemus, 2007. The small species of *Belostoma* (Heteroptera, Belostomatidae). I. Revision of the plebejum group. Revista de Biologia Tropical, 55: 147-155. DOI: https://doi.org/10.15517/rbt.v55i1.6065
- Estévez AL & JRI Ribeiro, 2011. *Weberiella* De Carlo, 1966 (Insecta: Heteroptera: Belostomatidae) revisited: redescription with a key to the genera of Belostomatidae and considerations on back-brooding behavior. Zoologischer Anzeiger 250: 46e54. DOI: https://doi.org/10.1016/j.jcz.2010.11.002
- Estévez, AL & ML López-Ruf, 2006. Separación de subfamilias en la familia de chinches Gelastocoridae (Hemiptera). Revista de Biologia Tropical, 54:1319-1322. DOI: https://doi.org/10.15517/rbt.v54i4.3107
- Estévez, AL & JA Schnack, 1980. Subfamilia Gelastocorinae Champion. Revision de las especies de America del Sur (Hemiptera, Gelastocoridae). Revista del Museo de La Plata, 6:75-89.
- Floriano C, FFF Moreira & P Bispo, 2017. New Records of Gerromorpha (Insecta: Hemiptera: Heteroptera) from the Neotropical Region. Transactions of the American Entomological Society, 143: 103-117. DOI: https://doi.org/10.3157/061.143.0202
- Grazia, J & JAM Fernandes, 2012. Subordem Heteroptera Linnaeus, 1758, pp 369-405. *In*: Rafael, JA, GAR Melo, CJKB Carvalho, A Casari & R Constantino (Eds.). Insetos do Brasil. Diversidade e Taxonomia. Ed. Holos, Ribeirão Preto
- Hebsgaard, MB, NM Andersen & J Damgaard, 2004. Phylogeny of true water bugs (Nepomorpha: Hemipterae Heteroptera) based on 16S and 28S rDNA and morphology. Systematic Entomology, 29: 488e508. DOI: https://doi.org/10.1111/j.0307-6970.2004.00254.x
- Heckman, CW, 2011. Encyclopedia of South American Aquatic Insects: Hemiptera Heteroptera. Illustrated Keys to Known Families, Genera, and Species in South America. Springer Dordrecht Heidelberg London New York. DOI: https://doi.org/10.1007/978-94-007-0705-4
- Hungerford, HB, 1934. The genus *Notonecta* of the world (Notonectidae-Hemiptera. University of Kansas Science Bulletin, 21: 5-195.
- Klein, AL, 2002. Eugen Warming e o cerrado brasileiro: um século depois. São Paulo: Editora UNESP.
- Lansbury, I, 1972. Revision of the genus *Telmatotrephes* Stål (Hemiptera Heteroptera, Nepidae). Zoologica Scripta, 1: 271-286.
- Lanzer de Souza, ME, 1980. Inventário da distribução geográfica da família Belostomatidae Leach, 1815, (Hemiptera, Heteroptera) na região neotropical. Iheringia. Série Zoologia, 55: 43-86.
- Lanzer de Souza, ME, 1992. Nova espécie do gênero *Belostoma* Latreille, 1807 (Heteroptera, Belostomatidae). Iheringia Série Zoologia, 72: 147-150.
- Lauck, DR, 1959. Three new species of *Belostoma* from Mexico and Central America (Hemiptera: Belostomatidae), with a list of North American Species. Bull Chicago Academy of Science, 11: 1-9.
- Lauck, DR & AS Menke, 1961. The higher classification of the Belastomatidae. Annals of the Entomological Society of America, 54: 644-657.
- Mahner, M, 1993. Systema Cryptoceratum phylogeneticum (Insecta, Heteroptera). Zoologica, 48: 1-302.
- Mazzucconi, SAM, ML López-Ruf & AO Bachmann, 2009. Gerromorpha y Nepomorpha (Insecta: Heteroptera) del

- Parque Provincial Salta Encandado del Valle del Cuñá Pirú, Provincia de Misiones, Argentina. Lundiana, 9: 57-66.
- Melo, AL & N Nieser, 2004. Faunistical notes on aquatic Heteroptera of Minas Gerais (Brazil): an annotated list of Gerromorpha and Nepomorpha collected near Januária, MG. Lundiana, 5: 43-49.
- Menke, AS, 1965. A new South American toe biter (Hemiptera, Belostomatidae). Contributions in Science, 89: 2-4.
- Moreira, FFF, JF Barbosa, JRI Ribeiro & VP Alecrim, 2011. Checklist and distribution of semiaquatic and aquatic Heteroptera (Gerromorpha and Nepomorpha) occurring in Brazil. Zootaxa, 2958: 1-74. DOI: https://doi.org/10.11646/zootaxa.2958.1.1
- Moreira, FFF & JRI Ribeiro, 2009. Two new *Rhagovelia* (Heteroptera: Veliidae) and new records for twelve species in southeastern Brazil. Aquatic Insects 31: 45-61. DOI: https://doi.org/10.1080/01650420802444449
- Moreira, FFF & GGF Campos, 2012. New distributional data concerning some Gerromorpha (Insecta: Hemiptera: Heteroptera) from Brazil. Check List, 8: 542-547. DOI: http://doi.org/10.15560/8.3.542
- Moreira, FFF, HDD Rodrigues, RW Sites, IRS Cordeiro & OM Magalhães, 2018. Order Hemiptera, pp. 175-216. In: Freshwater Invertebrates, Fourth Edition. DOI: https://doi.org/10.1016/B978-0-12-804223-6.00007-X
- Nieser, N, 1970a. Gerridae of Suriname and the Amazon with additional records of other neotropical species. Studies on the Fauna of Suriname and other Guyanas, 12: 94-138.
- Nieser, N, 1970b. Hydrometridae of Suriname and the Amazon, with additional records of other neotropical species (Hemiptera Heteroptera). Studies on the Fauna of Suriname and other Guyanas, 48: 139-151.
- Nieser, N, 1994. A new species and a new status in *Neogerris* Matsumura (Heteroptera: Gerridae). Storkia, 3: 27-37.
- Nieser, N, 2002. Guide to aquatic Heteroptera of Singapore and Peninsular Malaysia. IV. Corixoidea. The Raffles Bulletin of Zoology, 50: 263-274.
- Nieser, N & AL Melo, 1999. A new species of *Halobatopsis* (Heteroptera: Gerridae) from Minas Gerais (Brazil), with a key to the species. Entomologische Berichten, 59: 97-102.
- Padilla-Gil, DN, 2010. Two new species of *Martarega* (Hemiptera: Heteroptera: Notonectidae) and a new species of *Tachygerris* (Hemiptera: Heteroptera: Gerridae) from Colombia. Zootaxa 2560: 61-68. DOI: https://doi.org/10.11646/zootaxa.2560.1.6
- Padilla-Gil, DN, 2012. Two new species of *Buenoa* (Hemiptera: Heteroptera: Notonectidae) from Colombia, with a key to the species in Colombia. Zootaxa, 3316:50-56. DOI: https://doi.org/10.11646/zootaxa.3316.1.5
- Panizzi, AR & J Grazia, 2015. True Bugs (Heteroptera) of the Neotropics. Springer Dordrecht Heidelberg New York London.
- Pereira, DLV, AL Melo & N Hamada, 2007. Chave de identificação para famílias e gêneros de Gerromorpha e Nepomorpha (Insecta: Heteroptera) na Amazônia Central. Neotropical Entomology, 36: 210-228. DOI: https://doi.org/10.1590/s1519-566x2007000200007
- Polhemus, JT & P Lindskog, 1994. The stridulatory mechanism of *Nerthra* Say, a new species, and synonymy (Heteroptera: Gelastocoridae). Journal of New York Entomological Society, 102:242-248. DOI: https://doi.org/10.1664/0028-7199(2002)110[0143:arapao]2.0.co;2
- Popov, YA, 1971. Historical development of the Hemiptera infraorder Nepomorpha (Heteroptera). Trudy Paleontologicheskogo Instituta, 129: 1-230.
- Ribeiro, JRI & VP Alecrim, 2008. Duas novas espécies de Belostoma Latreille, 1807 (Hemiptera: Heteroptera: Belostomatidae) do Grupo plebejum Nieser 1975. Acta Amazonica, 38:179-188. DOI: https://doi.org/10.1590/s0044-59672008000100021
- Ribeiro, JRI & AL Estévez, 2009. The small species of Belostoma

Latreille (Heteroptera, Belostomatidae). III. A revision of Oxyurum group, with a new species from Brazil and description of the male of *B. noualhieri* Montandon. Revista Brasileira de Entomologia, 53: 207-215. DOI: https://doi.org/10.1590/s0085-56262009000200004

Ribeiro, JRI, FFF Moreira, JF Barbosa, VP Alecrim & HDD Rodrigues, 2014. Ordem Hemiptera, pp. 313-334. *In*: Hamana, N, JL Nessimian & RB Querino (eds.). Insetos Aquáticos na Amazônia brasileira: taxonomia, biologia e ecologia. Manaus: Editora do INPA.

Roback, SS & N Nieser, 1974. Aquatic Hemiptera (Heteroptera) from the llanos of Colombia. Proceedings of the Academy of Natural Sciences of Philadelphia, 126: 29-49. Available in https://www.jstor.org/stable/4064729

Schnack, JA & AL Estévez, 1979. Monografia sistematica de los Gelastocoridae de la Republica Argentina (Hemiptera). Limnobios, 1: 346-380

Schnack, JA & AL Estévez, 2005. On the taxonomic status of the genus *Horvathinia* Montandon (Hemiptera: Belostomatidae). Zootaxa, 1016: 21-27 DOI: https://doi.org/10.11646/zootaxa.1016.1.3

Schuh, RT & JA Slater, 1995. True Bugs of the World (Hemiptera: Heteroptera). Classification and Natural History. Cornell University Press.

Stys, P & A Jansson, 1988. Check-list of recent family-group and genus-group names of Nepomorpha (Heteroptera) of the world. Acta Entomologica Fennica, 50: 1-44.

Tinerella, PP, 2008. Taxonomic revision and systematics of New Guinea and Oceania pygmy water boatmen (Hemiptera: Heteroptera: Corixoidea: Micronectidae). Zootaxa, 1797: 1-66. DOI: https://doi.org/10.11646/zootaxa.1797.1.1

Todd, EL, 1955. A taxonomic revision of the family Gelastocoridae (Hemiptera). University of Kansas Science Bulletin, 37: 277-475. DOI: https://doi.org/10.5962/bhl.part.1590

Truxal, FS, 1949. A study of the genus *Martarega* (Hemiptera Notonectidae). Journal of the Kansas Entomological Society, 22:1-24.

Truxal, FS, 1953. A revision of the genus *Buenoa* (Hemiptera, Naucoridae). University of Kansas Science Bulletin, 35:1351-1523.





APPENDICES

Appendix 1.	Taxonomic	key for	families	and	genera	of the	Brazilian
Savanna							

Key for family and genera of Heteoptera from Brazilian Savanna (adapted from RIBEIRO et al. 2014; HECKMAN 2011)

- 1. Short antennae inserted below the eyes; are considered truly aquatic.......NEPOMORPHA
- 1'. Long antennae inserted in front of the eyes; occur on the banks, in riparian vegetation or on the waters......2
- 2. Metacoxae wide, in a transverse position, widely attached to the thoracic pleura; outer wing membrane with 4 or 5 similar cells LEPTODOMORPHA (one family, Saldidae not found in Cerrado)
- 2'. Small metacoxae, conical or cylindrical (photo) with free rotational movement in the acetabulum; outer membrane without cells or with different cells from each other
- 3'. Absent ocelli; truly aquatic......20

- 6'. Hemielytra membrane without veins.....Naucoridae 7
- 7'. Anterior margin of the pronotum straight or slightly concave in the interocular space9


- 10. Hind legs without fringe of bristles; long, non-retractable siphon at the end of the abdomen...... Nepidae 11
- 10'. Hind legs with fringe of bristles; short retractable siphon at the end of the abdomen...... Belostomatidae 12
- 11'. Elongated body; head narrower than pronotum.. Curitcta
- 12. Anterior tarsus with 2 articles and a well-developed claw; tibia and tarsi flattened posteriorly......*Lethocerus*

- 13'. Anterior tarsus with 2 articles; lateral margins of the abdomen not serrated.......Belostoma
- 14'. Convex body; segmented rostrum, without streaks; unmodified anterior tarsi with distinct tarsal claws...................18
- 15. Pronotum covers the anterior part of the scutellum; absent eyes; antennas with 3 segments...... Micronectinae (*Tenagobia*)
- 15'. Scutellum completely covered by pronotum16
- 16. Ventral margin of the eyes closer than the posterior marginHeterocorixinae (*Heterocorixa*)
- 17. Globose body with convex dorsal surface; small species (up to 3 mm); almost symmetrical legs, tibiae and posterior tarsi with undeveloped swimming fringePleidae (*Neopleia*)
- 18. Labrum with rounded apex; hemielytra with a pit marked by a line of bristles at its commissure......Buenoa
- 18'. Labrum with triangular apex; hemielytra without pit in the commissure19
- 19'. Eyes apart; median femur with spur Notonecta
- 20. Apical tarsal claws...... Hydrometridae (*Hydrometra*)
- 20'. Sub-apical tarsal claws21
- 21'. Legs inserted ventrolaterally, away from the midline...22
- 22.Mesothorax very developed; anterior and median coxae more distant than medians and posteriorGerridae 26

- 23. Non-beveled eyes25
- 24. Pronotum color varies from brown to black with 2 lighter elongated spots; median tarsi with claws................Limnogonus
- 24'. Pronotum color varies from brown to black with an oval spot in the center; median tarsi without claws *Neogerris*

- 26'. Median femur length not as above27
- 27. Median tibia clearly shorter than the body..... *Ovatametra*

29' Unmodified median tarsus......Stridulivelia



(G) 2 mm

Figure 1. Photographs of Gerridae genera. A, B - *Rheumatobates;* C - *Ovatametra;* D - *Brachymetra;* E, F - *Neogerris;* G - *Trepobates.* Photos: João Manoel Gomes Doffine.




Figure 2. Photographs of Gerridae, Mesovellidae e Naucoridae genera. A, B - *Limnogonus* (Gerridae); C, D - *Mesovelia* (Mesovellidae); E, F- *Ambrysus*, G - *Cryphocricos* and H - *Limnocoris* (Naucoridae). Photos: João Manoel Gomes Doffine.




Figure 3. Photographs of Belostomatidae, Hebridae, Gelastocoridae and Hydrometridae genera. A, B - *Weberiella* and C - *Belostoma* (Belostomatidae); D - *Hebrus* (Hebridae); E, F - *Gelastocoris* (Gelastocoridae); G, H - *Hydrometra* (Hydrometridae). Photos: João Manoel Gomes Doffine.




Figure 4. Photographs of Corixidae genera. A, B, C - Heterocorixa; D, E, F- Tenagobia; G - Sigara. Photos: João Manoel Gomes Doffine.